IMPORTANT NOTICE: The current official version of this document is available via the Sandia National Laboratories WIPP Online Documents website. A printed copy of this document may not be the version currently in effect.

NUCLEAR WASTE MANAGEMENT PROCEDURE

NP 19-1 SOFTWARE REQUIREMENTS Revision 12

Effective Date: DG

Author: Mario Chavez Mario Chavez 6/21/06 (printed name) (signature) (date)

1.0 Purpose and Scope

643743

This procedure prescribes the processes used to qualify and control software used in the Sandia National Laboratories (SNL) Waste Isolation Pilot Plant (WIPP) program. The application of requirements is determined by the intended use of the output from the software. The most rigorous requirements (life-cycle management) are applied to software that is used to demonstrate compliance with disposal regulations [per 40 CFR 194, Section 194.22 (a) (2) (iv)] or whose output is relied upon to make design, analytical, operational, or compliance-based decisions with respect to the performance of the waste confinement processes (per the CBFO QAPD, Section 6.2 A.) This type of software is referred to as **Compliance Decision (CD)** software. Examples of this type of software are:

- scientific or engineering software used to assess the performance of a site,
- scientific or engineering software used to analyze data for, or produce input (parameters) to, a
 performance assessment calculation,
- software that is used in managing information or augmenting mission essential decisions, and
- software used to collect data (e.g., far-field, near-field, engineered barriers), see below.

The qualification process for CD software is described in the body of this procedure.

Because of its impact on data quality and the potential inability to re-collect data, Data Acquisition System (DAS) software must be qualified. If the DAS software is an integral part of an off-the-shelf system and not modified, refer to NP 20-1 (Test Plans under data quality control) for its qualification requirements. If the DAS software is developed or modified for use in the SNL WIPP program, it is considered CD software, and the qualification process described in the body of this procedure must be followed (See Table 1).

Some software that is required to make programmatic decisions such as scoping or screening analyses to develop, implement, or test potential improvements to existing methodology may, with prior approval, need to be used prior to full qualification. This type of software is referred to as **Programmatic Decision (PD)** software. The process for PD software is described in Section 2.4 of this procedure.

Software Requirements

Software governed by this procedure shall comply with the applicable requirements of this procedure prior to use.

Exempt from this procedure are:

- Commercial-off-the-shelf (COTS) System software such as operating systems, administrative and management systems (database management systems), system utilities, assemblers, compilers, interpreters, etc.
- COTS application software such as Microsoft Office, graphics applications, application utilities, computer-aided software engineering (CASE) tools, etc.
- Software written to conduct simple calculations and other limited applications which can be verified by hand calculations. Use and qualification of these programs is discussed in the analysis procedure NP 9-1.

Note: Specific utility & library applications written for use within these types of software that can be verified by hand calculations or manual inspection shall be covered by and meet the requirements of NP 9-1.

1.1 Definitions

Access Control - The methods established to permit authorized and prevent unauthorized access to software. Controls may consist of restricting access to a computer during off-hours, or providing password security for the computer or the software. These controls may be provided on either a software-specific or a system-specific basis.

Access Control Memorandum - Memorandum which documents access control methods for one or more codes.

Acquired Software - Software brought into the SNL WIPP program, which was not created following the life cycle methodology defined in the DOE/CBFO Quality Assurance Program Document (QAPD). This type of software may have missing life cycle components, and therefore, it needs to be evaluated and qualified prior to use.

Approved Users Memorandum - Memorandum which lists approved users for a particular code.

Code - A computer software item ("code" is used interchangeably with "software").

Code Team/Sponsor - The Lead Code Sponsor, Code Subject Matter Expert, and the Code Developer make up the team, which can expand or shrink as necessary depending on the complexity of the development effort. Individual(s) who oversees the Software Quality Assurance (SQA) process for a particular software item.

Code Subject Matter Expert - This individual maintains responsibility for the technical quality of codes utilized for a specific subject matter area.

Code Developer - This individual develops or modifies specific codes at the direction of a subject matter expert.

Commercial Off-the-Shelf-Software (COTS) - Software procured from the commercial sector (e.g., EXCEL, LOTUS, etc.). A characteristic of off-the-shelf software is that it is available for general public use.

Compliance Decision (CD) Software - Software that is used to demonstrate compliance with disposal regulations or whose output is relied upon to make design, analytical, operational, or compliance-based decisions with respect to the performance of the waste confinement processes.

Consistency - Individual requirements are not in conflict with each other.

Contracted Software - Individuals or organizations developing and supplying software under contract.

Data Acquisition System (DAS) Software - Software used to control test equipment, obtain electrical readings from the equipment, convert the readings to scientific or engineering units.

Design Constraints - Describe any functional requirements that will later restrict design options. Examples of this may include operating system, data base management system, language, etc. This is often an optional functional requirement category.

Design Document (DD) - A document that describes the major features of the software design: theoretical basis, embodied mathematical model, control flow, control logic, data structure(s), functionalities and interfaces of objects, components, functions, and subroutines used in the software, and the allowed or prescribed ranges for data inputs and outputs in a manner that can be implemented.

Developed Software - Software developed or modified by SNL following life cycle methodology defined in the DOE/CBFO QAPD, as opposed to acquired software.

Functionality - Functional requirements define what the software product must accomplish. They should describe, as applicable: how inputs are transformed into outputs, what inputs are necessary, what outputs are produced, what equations or mathematical techniques are to be implemented by the software, what ranges of inputs can be handled by the software.

Implementation Document (ID) - A document that contains the source code listing (the source code can be stored in a configuration management tool) and documentation of the process used to convert the source code to an executable.

Installation and Checkout (I&C) - The phase of software development where the validated executable code is installed on the production computer and regression testing is conducted to ensure the software performs in the same manner as documented in the Validation Document.

Lead Code Sponsor - This individual(s) is responsible for coordinating the software development process and providing software development technology of all codes supporting the PA project.

Life-Cycle - A model for software development that starts when a software product is conceived and ends when the software is retired. This model consists of and ensures documentation of technical adequacy.

Life-Cycle Review - The process of assessing the baseline documentation to verify that the products of a software development phase meet the requirements defined for it by previous phases.

Manual Inspection - Manual activities which do not involve numerical manipulations. These include visual inspection of output values, table reformatting or plotting, and concurrence with qualitative acceptance criteria such as trends in results due to input parameter variations.

Modeling Software - Qualified software which models physical phenomena, usually by implementation of a system of complex equations.

Patch Change - A change that is of low complexity and easy to verify its implementation (e.g., a change to re-compile and link to a modified include file without changing the source, a change to a database view to expand a field from 8 to 10 characters, etc.).

Performance – For software, performance refers to time-related software operations issues, e.g., speed, recovery time, response time.

Primitive Baseline - Software and existing documentation placed under configuration control prior to approval for use.

Production Baseline/Production Software - Baseline software that has been installed and checked out in accordance with this procedure, and therefore approved for use.

Qualified User - A person named in a Qualified User Memo for a specific production baseline Code. Assumed to have read the appropriate QA documentation and analysis or test plan as applicable.

Regression Testing - Software testing conducted during installation and checkout or after there has been a significant system software or hardware change to verify that the software produces the same results for a given set of inputs as previously documented.

Requirements Document (RD) - A software document that contains the requirements that the product must satisfy, including functionality, design constraints, attributes (including acceptance criteria), and external features.

Software Baseline - An item or product that has been formally reviewed and agreed upon, that serves as the basis for further development, and that can be changed only through formal change control procedures.

Software Change Control - The process of proposing, approving, performing, testing, and documenting modifications to production software, system software, and hardware.

Software Configuration Management (SCM) - A system that tracks the software by unique identification, enables the release and retrieval of the software, tracks status and changes to the software and its associated documentation, and defines the code retirement process.

Software Configuration Management Coordinator (SCM Coordinator) - Person responsible for overseeing the operation of the SCM system described in this procedure.

Software Problem Report (SPR) Process - The process of identifying, reporting, and evaluating errors in software. The SPR process ensures that problems with software are identified and documented, all affected parties are notified, and all affected work is identified, evaluated, and revised as necessary.

Software QA Plan (SQAP) - A plan for the development of software products necessary to provide adequate confidence that the software conforms to established requirements.

Software Review Board (SRB) - The Technical Reviewer, the Responsible Manager, the Code Team/Sponsor, and the SCM Coordinator make up the SRB, which can expand as necessary to cover the workload and supply needed expertise. The SRB approves Software Quality Assurance Plans (SQAPs), provides change control prior to procurement and/or development of software, pre-approves

the use and implementation of a peer review process for software validation, and reviews and approves software QA documentation.

Software Verification and Validation - Verification is the process of determining whether or not the product of a given phase of the software development cycle fulfills the requirements imposed by the current and or previous phase. Validation is the test execution and evaluation process for determining whether the requirements for a software system or component are complete and correct, and the final system or component complies with specified requirements.

System Administrator (SA) - Individual responsible for setting up and maintaining computer hardware, system software, and some application software.

System Software - Software that is used exclusively in the preparation, installation, or operation of executable software applications. Examples of such software include operating systems, administrative and management systems, system utilities, compilers, assemblers, translators, interpreters, automated protocols, utilities and tools, and teleprocessing managers.

Technical Reviewer - A team member responsible for the evaluation of the V&V activities for each phase of the software lifecycle.

User - A person who uses baseline software.

User's Manual (UM) - A document intended for use by a user of the software. The User's Manual contains, as applicable, the software name and version identifier, the platform(s), a statement of functional limitations, instructions that describe the user's interaction with the software, the identification and description of input and output specifications and formats, the valid ranges of input data, descriptions of user messages initiated as a result of improper input and how the user can respond, a description of any required training necessary to use the software, and an explanation of the mathematical model(s).

Validation Document (VD) - A software document that contains the results of the performance verification and validation tests defined in the Verification and Validation Plan (VVP) and evaluation of the outputs of those tests to demonstrate that the software produces valid results for problems encompassing the range of permitted usage as defined by the User's Manual.

Verification and Validation Plan (VVP) - A software document that delineates the test processes and associated acceptance criteria to be performed at the end of each software development phase.

Acronyms and definitions for terms used in this procedure may be found in the Glossary located at the Sandia National Laboratories (SNL) WIPP Online Documents web site.

2.0 Implementation Actions

This section contains step-by-step processes for the acquisition, development, maintenance, configuration management, and software problem reporting of CD software. General requirements that apply to the sub-sections are listed below. The user of this procedure should read and understand these steps prior to implementation of any of the sub-sections.

2.1 General Requirements For This Section

- 1. Quality requirements are summarized in Table 1.
- The review processes may cause portions of the current phase and/ or previous phases to be modified. In such cases, changes to baseline documents shall be made and verified at the same level of detail as the original document(s).
- 3. All QA records produced by this procedure are assigned a version identifier composed of three parts as needed, each separated by a period. This system is described below:

Version X.Y.Z X is the major field. Y and Z are the minor field(s), where Z is used for patches. X, Y, and Z can be alpha-numeric characters of any length, e.g., 2.3.8, 1.01.C, 12.2B. These version identifiers are changed when new releases of software and/or baseline documents are released. Baseline documents (e.g. RD, VVP, DD, ID, UM, and VD) with the same major version identifiers shall be consistent with each other, however, the major version identifier of the code need not be the same as the major version identifier of the baseline documents.

Note: While software qualified under a previous version of NP 19-1 is undergoing change, it needs to be evaluated on a case-by-case basis for appropriate classification, i.e., either acquired or developed and version identifier assignment as appropriate.

2.2 Software Qualification

There are two classifications of software which follow life-cycle methodology phases, Acquired and Developed. The table below lists applicable requirements for each of these two types of software. Figure 1 shows the documentation flow.

PHASE	Planning	Requir	ements	Design	Implem	entation	Validation	111	1&C		Mainte	enance	Retirement
LOCATION	2.3.1	2.	3.2	2.3.3	2.	3.4	2.3.5	1.1	2.3.6		2.3	3.7 ⁵	2.3.8
APPLICABLE DOCUMENT	SQAP	RD ³	VVP	DD ⁴	ID	UM ²	VD	1 & C	A C	A U	CC*	SPR	
FORMS ¹ NP 19-1-X	1	2	3	4	5	6	7	8		9	9	10	1.
Acquired	X	X	X	-	b	x	х	x	x	X	х	x	X
Developed	X	X	x	X	x	X	x	X	X	x	х	x	x

Information Only

Table 1. Compliance Decision (CD) Software Requirements

KEY: - indicates that the item is NOT required. X indicates that the item IS required. a- the CC and SPR are forms only, not documents AC refers to Access Control Memorandum

AU refers to Approved Users Memorandum b- Not applicable when the source code is not acquired

TABLE NOTES

- 1. All form numbers on the table are preceded by NP 19-1-.
- User Manual (UM) requirements may be fulfilled by referencing and using supplied user instruction publications as long as the supplied documentation complies with the requirements of this procedure.
- If the requirements of a particular baseline document are provided in multiple documents, a clear path to the fulfillment of the requirements needs to be provided.
- 4. A Design Document (DD) is not initially required for acquired software. If Acquired software is to be modified and the change is significant, a High Level "as built" Design may be developed for the entire existing system depending on the licensing and contract agreements. If the modification is not significant in nature, then a detailed design document is required only for the new portions of the design.
- Change Control (CC) and Software Problem Reporting (SPR) are required as needed (i.e., when changes to baseline documents are needed or when bugs are discovered.)

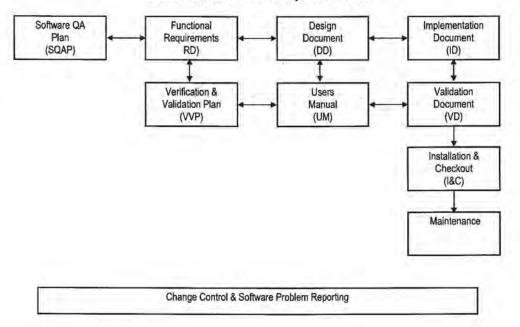


Figure 1

Documentation Development Flow

2.2.1 Acquired Software

Commercial Off the Shelf Software (Excel, Mathematica, Word etc.) as received is acquired software and is exempt from the software development requirements. Numerical Modeling software may be acquired software but is not exempt from the software development requirements. The acquisition of Contracted Software shall follow NP 4-1 "Procurement".

Prior to use, Acquired Software shall be evaluated against the life cycle phases. The process of qualifying such software for use is provided below.

The Code Team/Sponsor shall review the adequacy of the primitive baseline to determine the following in accordance with the QA measures identified in Table 1 for Acquired Software:

- A. Adequacy of existing verification and validation and software documentation to support operation and maintenance is defined by criteria found in Sections 2.3.1 through 2.3.8.
- B. Activities to be performed and the documentation necessary to accept the software for its intended use and place it under configuration control is defined by criteria found in Sections 2.3.1 through 2.3.8.

The following documents are produced following the process described in Appendix A:

- The Primitive Baseline consists of the Software QA Plan (see section 2.3.1) and existing software documentation.
- The Software QA Plan is written by the Code Team/Sponsor and will include a comparison of the
 existing documentation with the software life cycle requirements of this procedure.
- The Code Team/Sponsor shall develop and submit the Software QA plan in accordance with section 2.3.1.

2.3 Software Life Cycle Phases

The life-cycle phases described in this procedure are:

- Planning,
- Requirements,
- Design,
- Implementation,
- Validation,
- Installation and Checkout,
- Maintenance, and
- Retirement.

The activities associated with the evolution of the software shall use an iterative or sequential approach.

Note: Each phase follows the process flowchart in Appendix A.

2.3.1 Planning Phase

Software QA Plan (SQAP) is produced during this phase for new software development. Software under configuration control and developed within the scope of these QA requirements will not require a stand alone SQAP.

The SQAP shall identify:

- The software to which it applies, objectives of the software, problem statements, necessity of the development action. The documents to be prepared, reviewed and maintained during the software life cycle, and their relationship to QA measures defined in this procedure. For acquired software a comparison of the existing documentation with the software life cycle requirements of this procedure.
- If any deviations from the documentation required by NP 19-1 are anticipated, e.g., a database
 may not use an Implementation and Validation Document, the SQAP should contain a detailed
 explanation of how the intent of lifecycle reporting will be met. For efficiency, documents may be
 merged into combined reports.
- The organizations and/or individuals responsible for performing the work and achieving software quality and their tasks with a schedule for qualification and responsibilities.

- The standards, conventions, techniques, or methodologies that guide software development, as well as the methods used to assure implementation of requirements
- The procedure(s) (NPs, SPs, etc.) used for establishing and maintaining the integrity of data, embodied mathematical models, and output files
- The process for reporting and documenting software discrepancies, evaluating the impact of
 errors on previous calculations, and determining the appropriate corrective action.

Following the development of the SQAP, no strict sequence of performing activities is required provided that all specified requirements for each phase are met and the intent of the requirements are not subverted.

SQAP may be written for an individual code or a set of codes. It should be developed by Code Team/Sponsor and approved (by signature) by the Responsible Manager, Technical Reviewer(s), and the SCM Coordinator following the process described in Appendix A, using the phase criteria listed on the Software QA Plan Criteria Form NP 19-1-1, (Appendix B).

2.3.2 Requirements Phase

The following documents are produced during this phase:

- Requirements Document (RD) defines the requirements that the proposed software must satisfy, and
- Verification and Validation Plan (VVP) identifies tests to be performed and associated acceptance criteria to ensure verification of each software development phase and validation of the entire software baseline.

The Code Team/Sponsor shall develop the RD and VVP following the process described in Appendix A, using the phase criteria listed on the Requirements Document Criteria Form NP 19-1-2, (Appendix C) and Verification and Validation Plan Criteria Form NP 19-1-3, (Appendix D).

2.3.3 Design Phase

The Design Document (DD), produced during this phase, provides the following information (as applicable):

- Theoretical basis (physical process represented),
- Mathematical model (numerical model),
- Control flow and logic,
- Data structures,
- · Functionalities and interfaces of objects, components, functions, and subroutines,
- Ranges for data inputs and outputs, in a manner that can be implemented into software.

The Code Team/Sponsor shall develop the DD following the process described in Appendix A, using the phase criteria listed on the Design Document Criteria Form NP 19-1-4, (Appendix E). The design may necessitate the modification of the RD and VVP.

Note: There may be more than one design document (which may be combined into one document) created during software development. For example a high-level design may be developed to match the code design to the requirements, and define the overall architecture of the code (define modules and subroutines and their purpose, define data structures, define what routine calls what routine, etc.). Another detailed design document may be developed to define how the modules will function in

detail, define call interfaces between routines, defines data types, etc. A detailed design as its name implies, is very detailed down to level of almost writing the code (pseudocode).

2.3.4 Implementation Phase

The following documents are produced during this phase:

- The Implementation Document (ID) provides the source code listing and the process of generating executable software, and
- The User's Manual (UM) provides information to assist users understanding and using the software.

The design as described in the DD is used as the basis for the software development, and may need to be modified to reflect changes identified in the implementation phase.

The Code Team/Sponsor shall develop the ID and UM following the process described in Appendix A using the phase criteria listed on the Implementation Document Criteria Form NP 19-1-5, (Appendix F) and the User Manual Criteria Form NP 19-1-6 (Appendix G).

2.3.5 Validation Phase

Validation Document (VD), produced during this phase, documents the test case input and output files, and the evaluation of the results versus the acceptance criteria identified in the approved VVP for each test case.

The validation phase consists of executing and reviewing the test cases identified in the approved VVP to demonstrate that the developed software meets the requirements defined for it in the RD. The Code Team/Sponsor shall develop and approve the Validation Document following the process described in Appendix A, using the phase criteria listed on the VD Document Criteria Form NP 19-1-7, (Appendix H).

2.3.6 Installation and Checkout Phase

The following documents are produced during this phase:

- The Installation and Checkout (I&C) Form NP 19-1-8 (Section 2.3.6.1 and Appendix I)
- The Access Control Memorandum (Section 2.3.6.2) and
- The Approved Users Memorandum (Section 2.3.6.3).

2.3.6.1 The Installation and Checkout Form

The I&C Form provides evidence of:

- The execution of the validation cases on the production computer,
- The installation of the baseline software on the production computer (re-compiling and linking if necessary), and
- The performance of testing with selected test cases (those identified as appropriate for installation and checkout) from the approved VVP to demonstrate acceptable performance on the target computer.

The Code Team/Sponsor shall produce the I&C Form, NP 19-1-8 (Appendix I) following the process described in Appendix A.

Note: When Programmatic Decision (PD) Software (Section 2.4) is installed, an Installation and Checkout Form and the Implementation Document is submitted to the Software Configuration Management Coordinator by the Code Team/Sponsor. Since completion of required software QA

documentation may require critical code modifications, the results of analyses using PD software may not be used for WIPP compliance decisions.

Note: Installation on a network of identical computers running identical operating systems requires testing on only one of the machines.

Note: If testing for the Validation Phase in Section 2.3.4 was performed on the production computer, then the test cases need not be rerun (provide reference to the VD).

2.3.6.2 Access Control Memorandum

The Access Control Memorandum establishes, to the extent appropriate, controls to permit authorized and prevent unauthorized access of the software.

The Code Team/Sponsor shall document access control measures in the Access Control Memorandum following the process in Appendix A. When specifying access control on a system-wide basis, document or provide reference to the Access Control Memorandum describing system specific controls.

2.3.6.3 Approved Users Memorandum

The Approved Users Memorandum identifies users for a particular code. Users may be identified by name, organization, group, readers of approved test and/or analysis plan, etc. The Approved Users Memorandum shall be included as part of Installation and Checkout Phase Documentation.

The Code Team/Sponsor shall document approved users in the Approved Users Memorandum following the process in Appendix A.

Note: User list may be changed without modification of the Software Installation and Checkout Form NP 19-1-8 (Appendix I).

2.3.7 Maintenance Phase

This section provides the process for requesting, controlling and implementing changes to software configuration baselines. Changes to software production baselines shall be formally evaluated, approved or disapproved, and the change appropriately reflected in associated baseline documentation.

2.3.7.1 Production Software and/or Baseline Document Change Control

When necessary, the Code Team/Sponsor shall propose changes to the software baseline, following the process in Appendix A and using the Change Control Form, Form NP 19-1-9, (Appendix J),

Major changes – include new requirements, new design, new models, new implementation, require a new baseline (i.e., SQAP, RD, DD, VVP, ID, UM, VD) to be documented. In addition to revising every baseline document a change control form and the Installation and Checkout Form are used.

Minor changes – do not affect the requirements or design and can be documented with addenda (no more than three addenda's per baseline document) or page changes to the affected baseline document, in addition to the Change Control form and the Installation and Checkout Form.

Patch changes – can be used for very small fixes to the code usually one or two lines of source code or expanding a fields character length etc. Patch changes can be documented and tested with the Change Control Form and Installation & Checkout Form.

The SCM Coordinator shall:

- identify affected software configuration baselines.
- verify unique revision identifier.
- inform affected users of approved changes. Note: If an organization is listed as an approved user, the organization's manager will be notified.
- redline/update baseline list.
- maintain a copy of the Change Control Form and forward to the SNL WIPP Records Center.

The Code Team/Sponsor shall:

- Perform modifications to software and/or associated baseline documentation in accordance with the appropriate sub-sections of this procedure. The version of the revision(s) should reflect the nature and scope of the change (see Section 2.0).
- Ensure that all baseline component identifiers are consistent (see Section 2.0)
- If modifications require re-compilation of the software, perform regression testing as identified in the approved VVP. Document per the Installation and Checkout phase of Section 2.3.6. The degree of software validation shall be reasonable and commensurate with the nature and scope of the change.

Note: If the software was modified to correct a problem, Code Team/Sponsor shall ensure that the Software Problem Reporting (SPR) process (Section 2.3.7.3) has been initiated.

2.3.7.2 System Software and Hardware Change Control

2.3.7.2.1 Coding Documentation Standards

Any change to software must be accompanied by documentation describing the change, the date the change was made, and the name of the person responsible for implementing the change. This documentation should be clearly identified, and placed in the code in the vicinity of the change, as well as at the top of the code prior to the first executable line. The code reviewer shall determine if this documentation is clear and sufficient.

2.3.7.2.2 Significant System Software or Hardware Changes

The Code Team/Sponsor (single-user systems) or System Administrator (multi-user systems) shall propose significant system software or hardware changes following the process described in Appendix A, using the Change Control Form NP 19-1-9 (Appendix J).

Examples of significant changes to system software or hardware:

- changes to the operating system such that the version or level identifier changes
- changes to the Central Processing Unit (CPU)
- database management system change

In general, changes are significant if they impact the results generated by production software or cause recompilation of production software.

The Code Team/Sponsor or System Administrator shall:

perform the approved system modification to the system software and/or hardware.

 perform regression testing (after significant changes have been performed on the production computer and prior to the next use of the baseline software) on all affected production baseline software in accordance with Section 2.3.6, Installation and Checkout.

2.3.7.3 Software Problem Report (SPR)

Whenever a software problem is identified, the Code Team/Sponsor shall evaluate the problem to determine if it is indeed a problem (as opposed to user error). If it is a problem, the SPR process shall be followed.

The Code Team/Sponsor shall classify the problem as major if it could significantly impact previous uses of code or if it will require significant modification to the software; otherwise classify it as minor.

The Code Team/Sponsor shall complete the Software Problem Report Form, NP 19-1-10, and forward it to the Responsible Manager for concurrence on classification (i.e., major, minor).

For *major problems*, the Responsible Manager shall identify affected users to be notified of the problem and designate qualified personnel to identify and evaluate the impact of the software problem. The impact analysis should describe the impact to the software or analysis, which used the output, produced by the subject software version. If additional calculations are needed or the analysis is to be redone, follow NP 9-1 for any changes. If there was no impact, provide justification for using the analysis "as is". If the problem is a condition adverse to quality, initiate a CAR per NP 16-1. The evaluation and resolution of the software problem shall be documented on field 4 of the Software Problem Report Form (attach pages as needed).

For minor problems, the impact analysis can be performed by the Code Team/Sponsor.

The responsible manager shall approve the evaluation and resolution by signing the form and forwarding it to the SCM Coordinator.

The SCM Coordinator shall assign an SPR number of the Software Problem Report. The SCM Coordinator shall also update/redline the Software Baseline List. The SCM Coordinator shall retain copies of the form, and forward a copy to the SNL WIPP Records Center.

If necessary, the Code Team/Sponsor shall propose changes to correct the applicable baseline components per Section 2.3.7.1.

2.3.7.4 Configuration Management (Configuration Identification and Status Accounting)

This section provides the process for defining the configuration of software products, establishing software configuration baselines, and tracking the status of baseline changes. A software configuration baseline consists of the source code and baseline documents, providing objective evidence of technical adequacy. The process for preparation and approval of software baselines is described in Appendix A.

The SCM Coordinator shall maintain a Software Baseline List, and make it available upon request. The SCM Coordinator performs a completeness review to ensure compliance with the procedure, and to ensure that necessary components of configuration management are present.

For Compliance Decision, the Software Baseline List shall contain:

- code name and version,
- code version date,
- Code Team/Sponsor name,
- code classification (see Appendix A),
- RD version,
- VVP version,
- DD version,
- ID version,
- UM version,
- VD version,
- list of approved users (may be listed by name, organization, group, or task, etc...)
- list of approved system software/hardware configurations,
- list of outstanding Software Problem Report (SPR) numbers (see Section 2.3.7.3), and
- status of approved changes which are in process.
- I&C date

The SCM coordinator shall redline the Software Baseline List when new or revised software products and/or documentation baselines are approved for use. A redlined list shall be maintained until a new baseline list is issued. The SCM coordinator shall periodically (at least once every calendar year), issue the baseline software list identifying all software with no approved users as candidates for retirement.

The Code Team/Sponsors shall review the Software Baseline List for accuracy and for codes that may be retired from production use. (Code retirement is addressed in Section 2.3.8). Code Team/Sponsors shall report any changes or inaccuracies to the SCM Coordinator.

2.3.8 Retirement Phase

To retire a code, the Code Team/Sponsor issues a memorandum to the SCM Coordinator requesting that the code be retired, and provide a reason for the retirement.

The SCM Coordinator marks the code as retired in the baseline software list.

The System Administrator and/or Code Team/Sponsor shall take action to prevent the use of the retired code. This could involve removal of the software from the computer or the changing of execution privileges.

2.4 Interim use of Unqualified Software to Support Programmatic Decisions

With written permission granted in advance by the Sandia Carlsbad Programs Group Manager relying on input from the Responsible Manager and Software Quality Assurance, some software that is required to support various Analysis Reports may need to be used prior to full qualification.

Software covered by this section is not to be used for any other purposes or any other milestone deliverables and its applicability shall be limited to Programmatic Decisions. This section describes the requirements and process methodologies that will permit the interim use and controls of unqualified software in products that are currently being developed to support the SNL WIPP program.

2.4.1 Code Team/Sponsor:

Determine the need to use unqualified software based on the work scope, deliverable schedule, and complexity of confirmation once qualified.

Prepare a Analysis Plan (AP) in accordance with NP 9-1 "Analyses". The AP, in this case, shall outline how the unqualified software will be used, a schedule for qualification, and comparison confirmation methodologies, including acceptance criteria to be used to determine the extent of impact evaluations that may be applicable once the software is qualified.

2.4.2 Carlsbad Programs Group Manager or designee:

Approve the Analysis Plan by signing the AP. NOTE: This signature serves as the written permission.

2.4.3 SCM Coordinator:

Establish and maintain an unqualified software list containing the code name and version, version date, System Configuration, Code Team/Sponsor, and Code Classification.

2.4.4 Code Team/Sponsor:

- a) Install the unqualified software in accordance with Section 2.3.6 Installation and Checkout Phase and submit an Implementation Document per Section 2.3.4 for the Implementation phase. Initiate a CAR in accordance with NP 16-1 to track the use of the data generated with the unqualified software.
- b) Continue work on the documentation and qualification aspects of the software in accordance with this procedure.
- c) Once the software has been qualified and baselined in accordance with this procedure, compare the test cases run on the qualified version with each of the test cases run on the unqualified software versions that were used to generate data, develop data or output.
 - If the comparison indicates that no differences exist or that the differences can be justified, all previous data generated from that version of software are acceptable. Justification for the differences must be documented.
 - If differences exist that cannot be justified, all previous data generated must be re-run, using the qualified version of the software.
 - Once the software has been qualified and baselined and the impact reviews have been resolved, submit the record copy to the SCM Coordinator for inclusion in the software records package.

If the software will not be used in a production environment then retire the software per Section 2.3.8 of this procedure.

3.0 Records

The following QA records, generated through implementation of this procedure, shall be prepared and submitted to the SNL WIPP Records Center in accordance with NP 17-1 (Records):

QA Record

- Software Baseline List
- Software QA Plan

Software Requirements

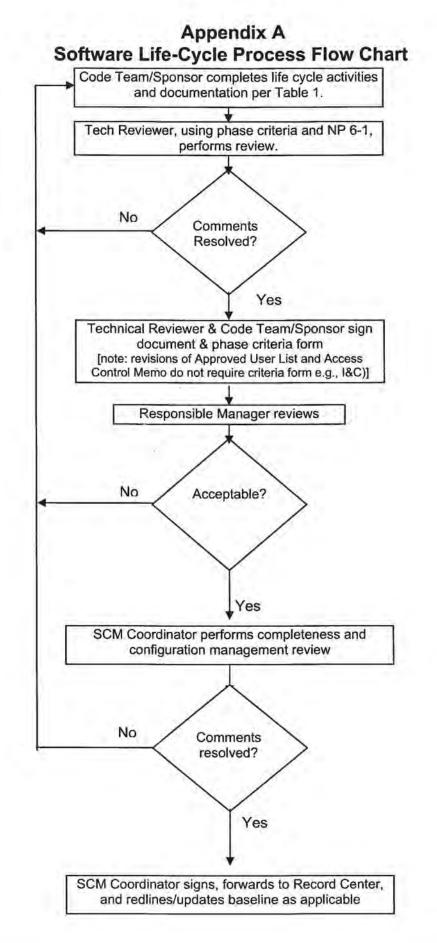
NP 19-1 Revision 12 Page 16 of 34

QA Record

- Requirements Document (RD)
- Verification and Validation Plan (VVP)
- Design Document (DD)
- User's Manual (UM)
- Implementation Document (ID) (the source code may be stored in a configuration management tool in lieu of records)
- Validation Document (VD)
- Software QA Plan Criteria (NP 19-1-1)
- Requirement Document Criteria (NP 19-1-2)
- Verification and Validation Plan Criteria (NP 19-1-3)
- Design Document Criteria (NP 19-1-4)
- Implementation Document Criteria (NP 19-1-5)
- User Manual Criteria (NP 19-1-6)
- Validation Document Criteria (NP 19-1-7)
- Software Installation and Checkout (NP 19-1-8)
- Change Control (NP 19-1-9)
- Software Problem Report (NP 19-1-10)
- Access Control Memorandum
- Approved User Change Memorandum
- Code Retirement Request Memorandum

4.0 Appendices

Appendix A:	Software Life-Cycle Process Flow Chart
Appendix B:	Form NP 19-1-1, Software QA Plan Criteria
Appendix C:	Form NP 19-1-2, Requirements Document Criteria
Appendix D:	Form NP 19-1-3, Verification and Validation Plan Criteria
Appendix E:	Form NP 19-1-4, Design Document Criteria
Appendix F:	Form NP 19-1-5, Implementation Document Criteria
Appendix G:	Form NP 19-1-6, User's Manual Criteria
Appendix H:	Form NP 19-1-7, Validation Document Criteria
Appendix I:	Form NP 19-1-8, Software Installation and Checkout
Appendix J:	Form NP 19-1-9, Change Control
Appendix K:	Form NP 19-1-10, Software Problem Report (SPR)
the second se	



2

Appendix B

		Appen		
Na	NUCLEAR WASTE MANAGEMENT ndia PROCEDURE tional boratories	Software Q/	A Plan Criteria	Form Number: NP 19-1-1 Page 1 of 1
1.	Software Name:			1
2.	Software Version:			
3.	Document Version:			
4.	ERMS #:			
	or to sign-off of the SQA Pla checked. Include this form		y addressed by the code sponsor so	o that "Yes" ~ "N/A" may
	identified answering why we solved?	Are software name, version and s e are doing this and what probler	n will be	5012
6.		eviations from the Lifecycle requi- ation adequately explained and is		1222
7.	Documents: Are the docu maintained identified?	ments to be prepar d, reviewed	and Ver	, v
8.		ganizations responsi⊾ for rk sks (a schedule for qu. ica	a quality Que	3
9.	methods and procedurer () establishing and mail mathematical models, es,	No estant ds, over, os, No estant ds, over, os, No estant dent dent No estant No estan	ed	
	software dis rer jes, e	ere prc ss for ocumenting a lua g th impac f errors on p the appropriate corrective act	revious	S
11.		equired interactions with people,		5
10.5	Controless: Is the plan		Yes	5
	Verimenty: Can meeting			59 m
		consistent internally and with othe he plan technically feasible and		
16.				
10.	Code Team/Sponsor	's Name (print)	Signature	Date
17.				
	Technical Reviewer	's Name (print)	Signature	Date
18.	Responsible Manage	r's Name (print)	Signature	Date
19.				
2	SCM Coordinator's	Name (print)	Signature	Date
	y for check boxes above:			
	eck Yes for each item review			
Ch	eck N/A for items which are	not applicable.		

NUCLEAR			
WASTE MANAGEMENT Sandia PROCEDURE National Laboratories	Requirements Do Criteria	ocument	Form Number: NP 19-1-2 Page 1 of 1
. Software Name:		4	
. Software Version:			
. Document Version:			
ERMS #:			
Prior to sign-off of the RD, all iten nclude this form as part of the RI	ns shall be appropriately addressed by the code D.	e sponsor so that "Yes" or "I	N/A" may be checked.
- Functionality: Are the identified?	functions that the software is to perform a	dequately	177 .
	e-related software operations issues,	Yes	(/ / M
based on the code funct		as C	1 720
. Design Constraints: A	Are elements that will restrict design option	s ent d? VY	1 -
as based on the code fu portability? acceptance c maintainability D. External Interfaces:	riteria? y? callowin interations entified, whe	☐ Yes ☐ Yes ☐ Yes	□ N/A □ N/A
applicable as base	Col functi ality	[] V	
an are?		∐ Yes □ Yes	□ N/A □ N/A
1 Se 9?		☐ Yes	D N/A
leter s: e the	e quirements complete?	Yes	
	ting the requirements be verified?	☐ Yes	
the second se	irements consistent with each other?	☐ Yes	
 al Feasibility / result in a useable code 	Are the requirements technically feasible a ?	ind can they 🔲 Yes	
4. Code Team/Spor	nsor's Name (print)	Signature	Data
eeue reuniepoi	o ridino (print)	orginatoro -	Date
5.			
5 Technical Review	wer's Name (print)	Signature	Date
Technical Review			
Technical Review	wer's Name (print) hager's Name (print)	Signature Signature	Date Date

Check N/A for items not applicable

Form NP 19-1-2 Instructions

- 1-4. These fields are needed for configuration management. Please supply the software name and version for which the RD is being written. Provide the RD Document Version. Follow Version requirements listed in Section 2.0.
- 5. Functionality. Functional requirements define what the software product must accomplish
- Performance. Clearly describe all required time performance issues.
- Design Constraints. Clearly describe any functional requirements that will later restrict design options.
- 8. Attributes.
 - Portability. Describe any requirements for using the code on more than one platform
 - Acceptance Criteria. Acceptable result for a given functional requirement a quantification of acceptable error range per %. Acceptance criterians providing the utputs and features required to demonstrate acceptable error range per %. Acceptance and roviding the utputs and features required to demonstrate acceptable error range per %. Acceptance criterians providing the utputs and features required to demonstrate acceptable error range per %. Acceptance criterians providing the utputs and features required to demonstrate acceptable error range per %. Acceptance criterians providing the utputs and features required to demonstrate acceptable error range per %. Acceptance criterians providing the utputs and features required to demonstrate acceptable error range per %. Acceptance criterians providing the utputs and features required to demonstrate acceptable error range per %. Acceptance criterians providing the utputs and features required to demonstrate acceptable error range per %. Acceptance criterians providing the utputs and features required to demonstrate acceptable error range per %. Acceptance criterians providing the utputs and features required to demonstrate acceptable error range per %. Acceptance error er
 - Maintainability. The structure and style of the number of t
- 9. External Interfaces. Describe any tera with use that will be functional requirements (GUI interfaces for example).
- 10. Completeness. Each require t de vib a sult that must be achieved. All requirements together describe all functic ality at t so e product will provide.
- 11. Verifiability.

Consectory. Not yell quire tents are not in conflict with each other.

Technic , tasit ity. The requir, ments can be implemented under existing constraints.

Software Requirements

. -

			Appendix D	
Sandia Nation Labora	al	Verificatio	on and Validation Plan Criteria	Form Number: NP 19-1-3 Page 1 of 1
1.	Software Name:			
2.	Software Version:			
3.	Document Version:			· · · · · · · · · · · · · · · · · · ·
4.	ERMS #:			
Prio	r to sign-off of the VVP, a		y addressed by the code sponsor so that "Yes" or "N/A	" may be checked.
	ude this form as part of the Sufficient Test Cases			
6. 7. 8. 9.	product satisfies the requirements) Adequacy of Test Case Do the test cases demon- results for problems enc Operational Control If the software is used for operation of the controlled Unintended Functions Do the test cases show combination with other find Test Result Validation. The test results will be of - hand calculations, - manual inspection, - calculations using o - empirical d' and in and corr and/a her valated fiward - other indo e est or est of Does VV injuta - arges of ing (c) anticiation of the st (d) criteria for establishin (e) requirements for hard (g) anticipated output val (h) acceptance criteria Installation and Regress	uirements of the RD? (Check s instrate that the code adequa compassing the range of perr or operational control, do *est ed function or process? that the code does not perk unctions can degrade the int (check one of not perk int) and the not perk of a litar purpose. The performed, be how the code results will the following, where applicant is sequence put parameters ages at which testing is require gets cases ing logic branches ware integration lues	ts demonstrate required mance or the ange of the ange of the ange of the softwork of the softw	Yes Yes Yes Yes Yes Yes Yes Yes Yes Yes
	identified in the set of ve	rification and validation test of	cases?	
12	Code Team/Spc	onsor's Name (print)	Signature	Date
12	see rounope		orgination of	Date
13. 14.	Technical Review	ver's Name (print)	Signature	Date
	Responsible Mana	ager's Name (print)	Signature	Date
			201 9 101 51 0	
15.				
15.	SCM Coordina	ator's Name (print)	Signature	Date
	SCM Coordina	ator's Name (print)	Signature	Date

Software Requirements

and the Charles of the state	A	ppendix E	
NUCLE WAS MANAGEME Sandia PROCEDU National Laboratories	Design Do	cument Criteria	Form Number NP 19-1-4 Page 1 of 1
 Software N Software N Document ERMS #: Prior to sign-off of Include this form as 	Version:	ressed by the code sponsor so that "Yes"	may be checked
 Major Soft Technical of theoretical control flow Allowable of Verifiability means? Consistence and tracea 		pect to: del, major routs g c other pnsistent with feasible?	Yes Yes Yes Yes
N.	Team/Sponsor (print)	Signature	Date
13. Techr	nical Reviewer (print)	Signature	Date
14. Respo	onsible Manager (print)	Signature	Date

Check Yes for each item reviewed and found acceptable

MILIOI FAD		dix F	1
NUCLEAR WASTE MANAGEMENT ndia PROCEDURE ional ioratories		on Document teria	Form Number NP 19-1-5 Page 1 of 1
1. Software Name:			
2. Software Version:			
3. Document Version	:		
4. ERMS #:			
	, all items shall be appropriately		sor so that "Yes"
or "N/A" may be checked	 Include this form as part of the second secon	ne ID.	c \
5. Source Code		1	2044
 Is the source code 	le provided?) 🗆 ** -	N/A \)
	ne change documentation in the	e sour	VIA JJ
 (Check "N/A" for coll source code was not 6. Coding Standards Are the coding stan to in the develop 7 Coding Stand 	mmercially obtained offwere of provided.) and over ons of ich or e soft are ontific? s opt enta	adhered Yes] N/A
Doe: re urce conventi defin	ode dhe e to the coding stand	ards and	
THE ALL ALL ALL ALL ALL ALL ALL ALL ALL AL	alon	Yes] N/A
	e generation process document		
9 mentation R		🗌 Yes 🗌	N/A
the RD and where a	emented according to the requir applicable the DD?	rements of	
10. Code Team/Spon	sor's Name (print)	Signature	Date
11. Technical Review	er's Name (print)	Signature	Date
12. Responsible Man	ager's Name (print)	Signature	Date

Check **Yes** for each item reviewed and found acceptable Check **N/A** for items not applicable

		Appendix G			
N Sandia lational aborator	NUCLEAR WASTE MANAGEMENT PROCEDURE	User's Manual Criteria			rm Number: NP 19-1-6 vage 1 of 1
Do	es the user's manual c	contain as appropriate:			
1.	Software Name:				
2.	Software Version:				
3.	Document Version:			-	
4.	ERMS #:	**			
		Manual, all items shall be appropriately addressed by th	e code spo		at jes"
		clude this form as part of the User's Manual.	1	74	
э.		tional requirements (consistent and system limitations?	F	x /	1)
6	그는 이번에서 우리에 위해서 전화되었다.	mathematical model and	11/	Yes	
0.		ere applicable as based on code funding ity?		100	
7.	Physical and mathema based on code functio	atical assumptions, where poplicable a standard		Yes	□ N/A
8.	The capabilities and lin	mitations inherent the are?		Yes	
9.	and the second second second second	ibe the en stera ion ith		Yes	
10	The identifica	p parar, ters prmas, and valid ranges?		Yes	
and .		a realt of a per input and how		Yes	
5	the u rc, res, nd.		_		
and and	The ide diction ; d	description of output specifications and formats?		Yes	
15		equired training necessary to use the software?	Ē	Yes	
		omponents of the code that were not tested?	Ë	Yes	
1	deminication of ch	simponents of the code that were not tested?	<u> </u>	165	
15					
16.	Code Team/Spon	sor (print) Signature			Date
17.	Technical Review	ver (print) Signature			Date
18.	Responsible Mana	ger (print) Signature			Date
-	SCM Coordina	tor (print) Signature			Date

Key for check boxes above:

Check **Yes** for each item reviewed and found acceptable Check **N/A** for items not applicable, where applicable as based on code functionality

	Аррс	endix H	
NUCLEAR WASTE MANAGEMENT Sandia PROCEDURE lational aboratories		Document teria	Form Number NP 19-1-7 Page 1 of 1
1. Software Name:			
2. Software Version:			
3. Document Version:			
4. ERMS #:			
 may be checked. Include 5. Is the following info (a) computer program (b) computer hardway (c) test equipment and (d) date of test (e) tester or data rec (f) simulation models (g) test problem input (h) results and accept (l) action taken in co 6. Test Result Validate The test results were where applicable as - hand calculations, - manual inspection, - calculations using of - empirical data data and corn of - oth date of test 7. Test or - oth date of - oth the test case inputer File Doc Are the test case input Validation Document 10. Understandability of Are the validation models 	are and operating system used and calibrations order is used, at and output files otability nnection with any c viations noted ion e compared to the fol, ving based on code functic based on code functic in an from confile ed publishe and r tech: at rature, we o imilar, these, so are similar ourpose. In A eptability acceptance criteina identified in in Repeatability ented in sufficient detail such that d? umentation but and output files included in the t? of Documentation tethods, test data, results, and cor	the approved VVP?	
11.	by an independent, technically cor		
		olar tak	- Dati
Code Team/Spon 12.	sor (print)	Signature	Date
Technical Review	ver (print)	Signature	Date
13.			
Responsible Mana	ager (print)	Signature	Date
14.			
Second	the second s		

Form NP 19-1-7 Instructions

The Code Team/Sponsor or designee (e.g. tester) shall execute the test cases and compare results to the acceptance criteria identified in the approved VVP. Any tests performed during the implementation phase which were not previously documented and reviewed should be formally documented, as appropriate, and the VVP revised to reflect the additional tests.

"Manual Inspection" in Item 6 refers to manual activities which do not involve numerical manipulations. These include visual inspection of table reformatting or plotting, and concurrence of qualitative acceptance criteria such as trends in results due to input parameter variations.

In order to allow for comparison of test results to other independent software of similar purpose, the following criteria must be met:

- comparison of test results to any of the four previously listed methods in impossible or impractical;
- the computer codes were independently develor
 by different individuals. This should include the sof different individuals. This should include the sof different individuals. This should include the soft different individuals. This should include the soft different individuals. This should include the soft different individuals.
- validation of any theoretical basis or mathematical el w ch i hot considered a conventional, generally accep d solution technique for that ation must be performed via another method.

The tests should demonstrate the range ility, the offy re to produce valid results for problems encompassing the range per vitte use defined by the User's Manual.



1

Appendix I

 Sof Sof ER Coo a. b. Executal <l< th=""><th>Information ftware Name: ftware Version: MS #: de Classification: ID Document Revision VD Document/Revision VD Document/Revision ble or Object Information ecutable or Object Nate ecutable or Object Size ecutable or Object Data tion Information rdware System: terating System: revision System: re</th><th>on identifier ERMS# ation me (<i>include path</i>): e (<i>bytes</i>): te:</th><th>(to which the test cases are compared):</th><th>555</th></l<>	Information ftware Name: ftware Version: MS #: de Classification: ID Document Revision VD Document/Revision VD Document/Revision ble or Object Information ecutable or Object Nate ecutable or Object Size ecutable or Object Data tion Information rdware System: terating System: revision System: re	on identifier ERMS# ation me (<i>include path</i>): e (<i>bytes</i>): te:	(to which the test cases are compared):	555
2. Sof 3. ER 4. Coo a. b. Executal 5. Exec 6. Exec 7. Exec Compila 8. Har 9. Optinistallati 10. Har 11. Opti 13. Directions 13. Directions 13. Directions 14. Cool 15. Exec 15. Exec 16. E	ftware Version: MS #: de Classification: ID Document Revision VD Document/Revision ble or Object Informa ecutable or Object Nate ecutable or Object Size ecutable or Object Data tion Information rdware System: erating System: ion and Checkout Information rdware System:	on identifier ERMS# ation me (<i>include path</i>): e (<i>bytes</i>): te:		555
 3. ER 4. Cooler a. b. Executal 5. Executal 5. Executal 6. Executal 6. Executal 7. Executal 7. Executal 8. Har 9. Openilar 8. Har 9. Openilar 10. Har 10. Har 11. Openilar 12. Any 5. Case Complexity 5. Executal 5. Executal 6. Executal 7. Executal 8. Har 9. Openilar 9. Openilar<td>MS #: de Classification: ID Document Revision VD Document/Revision ble or Object Informate ecutable or Object Nate ecutable or Object Size ecutable or Object Data ation Information rdware System: berating System: ion and Checkout Informate rdware System:</td><td>on identifier ERMS# ation me (<i>include path</i>): e (<i>bytes</i>): te:</td><td></td><td><u>-ff5</u></td>	MS #: de Classification: ID Document Revision VD Document/Revision ble or Object Informate ecutable or Object Nate ecutable or Object Size ecutable or Object Data ation Information rdware System: berating System: ion and Checkout Informate rdware System:	on identifier ERMS# ation me (<i>include path</i>): e (<i>bytes</i>): te:		<u>-ff5</u>
 4. Coor a. b. Executal 5. Exec 6. Exec 7. Exec Compilar 8. Har 9. Optinstallati 10. Har 11. Opting 12. Any 3. Director 	de Classification: ID Document Revision VD Document/Revision ble or Object Informate ecutable or Object Nate ecutable or Object Size ecutable or Object Data ation Information rdware System: berating System: ion and Checkout Informate rdware System:	on identifier ERMS# ation me (<i>include path</i>): e (<i>bytes</i>): te:		555
a. b. Executal 5. Exe 6. Exe 7. Exe Compila 8. Har 9. Op Installati 10. Har 11. Op 12 Any 13. Dire	ID Document Revision VD Document/Revision ble or Object Information ecutable or Object Nate ecutable or Object Size ecutable or Object Data tion Information rdware System: ion and Checkout Information rdware System:	on identifier ERMS# ation me (<i>include path</i>): e (<i>bytes</i>): te:		555
b. Executal 5. Exe 6. Exe 7. Exe Compila 8. Har 9. Opt Installati 10. Har 11. Opt 12. Any 13. Dire	VD Document/Revision ble or Object Information ecutable or Object Nate ecutable or Object Size ecutable or Object Data ation Information rdware System: berating System: ion and Checkout Information	on identifier ERMS# ation me (<i>include path</i>): e (<i>bytes</i>): te:		5-555
Executal 5. Exe 6. Exe 7. Exe Compila 8. Har 9. Opt Installati 10. Har 11. Opt 12 Any 13. Dire	ble or Object Information ecutable or Object Nate ecutable or Object Size ecutable or Object Data ation Information rdware System: perating System: ion and Checkout Information	ation me (<i>include path</i>): e (<i>bytes</i>): te:	(to which the test cases are compared):	555
5. Exe 6. Exe 7. Exe Compila 8. Har 9. Op Installati 10. Har 11. Op 12 Any 5. Sas 3. Dire	ecutable or Object Nat ecutable or Object Siz ecutable or Object Dat ation Information rdware System: erating System: ion and Checkout Information rdware System:	me (include path): e (bytes): te:	EEE EEE	2777
6. Exe 7. Exe Compila 8. Har 9. Opt Installati 10. Har 11. Opt 12 Any 3. Dire	ecutable or Object Siz ecutable or Object Dat ation Information rdware System: perating System: ion and Checkout Int rdware System:	e (bytes): te:		7.7.
7. Exe Compilar 8. Har 9. Opti Installati 10. Har 11. Opti 12 Any 13. Dire	ecutable or Object Data ation Information rdware System: erating System: ion and Checkout Int rdware System:	te:	1875	7.
Compilai 8. Har 9. Op Installati 10. Har 11. Op 12 Any 13. Dire	tion Information rdware System: erating System: ion and Checkout Inf rdware System:		1353	
8. Har 9. Optinstallati 10. Har 11. Optin 12 Any 13. Dire	rdware System: erating System: ion and Checkout In rdware System:	formati	FS-J-	
9. Ope Installati 10. Han 11. Ope 12 Any 13. Dire	erating System: ion and Checkout Int rdware System:	formati	13-7-	
Installati 10. Han 11. Opi 12 Any 13. Dire	ion and Checkout Int rdware System:	formati		
10. Han 11. Option 12 Any 13. Direction	rdware System:	formati		
11. Op 12 Any 3. Dire				
12 Any Cas Fas 3. Dire	Prauno System	Real Viela Real	689	
3. Dire	y SPF putsta. ng.		s No SPR No(s).:	
LID!	sel orn vion			
16.	Files:			
NO. WERE	nput Files:		•	
	st Evaluation:			
	st results fully met spe	cified acceptance c	riteria 🗍 Yes	
	cess Control and Appr	the state of the s	re attached to the I&C or are referenced:	
20.		34.4 C		
	Code Team/Sponso	r (p <i>rint</i>)	Signature	Date
21				
	Technical Reviewer	(print)	Signature	Date
22	Descention of		-	
-	Responsible Manag	ger (print)	Signature	Date
23	SCM Coordinator (p	rint	Signature	Date

4

		Appe	ndix J		
NUCLEAR WASTE MANAGEMENT Sandia PROCEDURE National Laboratories	(Software/			eline	Form Number: NP 19-1-9 Ige of
1. Software Name:					
2. Software Version Ident	ifier a) Current:		b) Proposed:	
3. Software Classification	a) Current:		b) Proposed:	
4. ERMS #					
5. Hardware/Software Pla	tform:				C
5. Type of change:	Major	Minor			777
. SPR No.(s) (if applicab	le):			01	120
	2	K		3	
Softwork Versio No:	Doc m Pos m Pres *Ration	ent Affected No* ale	Required Re Revision	esolution	e 🗌 Addenda
Versio No:	RD) Yes *Ration Yes *Ration	□ No* ale No*	Revision Revision		e 🗌 Addenda
New Voluments Document (Version No:	□ Yes *Ration RD) □ Yes *Rationa Plan (VVP) □ Yes *Rationa	□ No* ale ale	Revision Revision Revision	Page Change Page Change	e 🗌 Addenda

Appendix J (continued) Form Number: Change Control (Software/Hardware/Baseline NP 19-1-9 **Document**) Page _ of Validation Document (VD) 1 Yes □ No* □ Revision □ Page Change Addenda Version No: _____ *Rationale New Version No: □ No* □ Revision □ Page (yng enda Implementation Document (ID) ☐ Yes Version No: *Rationale New Version No: User's Manual (UM) Ye Re Von Change Addenda Version No: *Ration New Version No: 9. System Software/Hardy m. ge St tion 10. Code Team/Sponsor's Name (print) Signature Date or Computer Administrator 11. Technical Reviewer's Name (print) Signature Date 12. Responsible Manager's Name (print) Date Signature 13. SCM Coordinator's Name (print) Signature Date

.

Appendix J (continued)

Change Control (Software/Hardware/Baseline Document) (continuation sheet)	Form Number: NP 19-1-9 Page of

Change Control Form Instructions (Form Number NP 19-1-9)

This form is for proposal and approval of changes to production baseline software, changes to software documentation, and/or changes to system software and hardware. Changes to system software and hardware applies to systems which are used by more than one person for running production baseline software.

General Instructions

For each entry listed, additional pages may be attached as needed.

- 1. Software Name: Enter the name of the software. For proposed system changes, enter applicable information (e.g. operating system name, hardware, device, etc.).
- 2. Software Version Identifier: On (a) enter the current software version identifier as Software Baseline Inventory List. On (b) enter the proposed version identifier.
- 3. Software Classification: On (a) enter the current classi ation (i.e act, ireo vevelo, d) and on (b) enter the proposed classification.
- 4. ERMS # assigned to Change Control form, ined by S M Coord
- 5. Hardware/Software Platform: Enter the arc platform of which the software resides and any applicable system software (r for be courd hand use of the production baseline software).
- 6. Type of change: at x fro indicate whether changes are major, minor, or tch.

7 Devide the sol vare robern report (SPR) numbers if this change is to address any SPR(s).

 Propo d C. ges: Use this section to describe in detail the changes each document will be used ing. For each document, list the current document version number (as it appears on the Base Inventory List) and (if applicable) the new document version number.

Implementation Document (ID): Check if this document is affected and how it will be updated. In general, all ID changes will be revisions, not addenda's. Describe what aspects of the coding will change.

Requirements Document (RD): Describe any features that are being changed, added, or deleted. Describe if any requirements are moving from not tested to tested. Include a discussion of required test cases to demonstrate acceptable performance of new code features. Provide rational for regression testing if all existing test cases will not be rerun.

Verification and Validation Plan (VVP): Describe test cases and acceptance criteria that are being changed, added, or deleted. Discuss how these test cases demonstrate that the code adequately performs all tested functions.

Design Document (DD): Describe the extent of changes to the DD. Note how changes will be verifiable through testing or other means.

Validation Document (VD): Describe if the VD will change to reflect changes to the VVP or will be updated for other reasons.

User Manuals (UM): Describe what user instructions will be changed, added, or deleted.

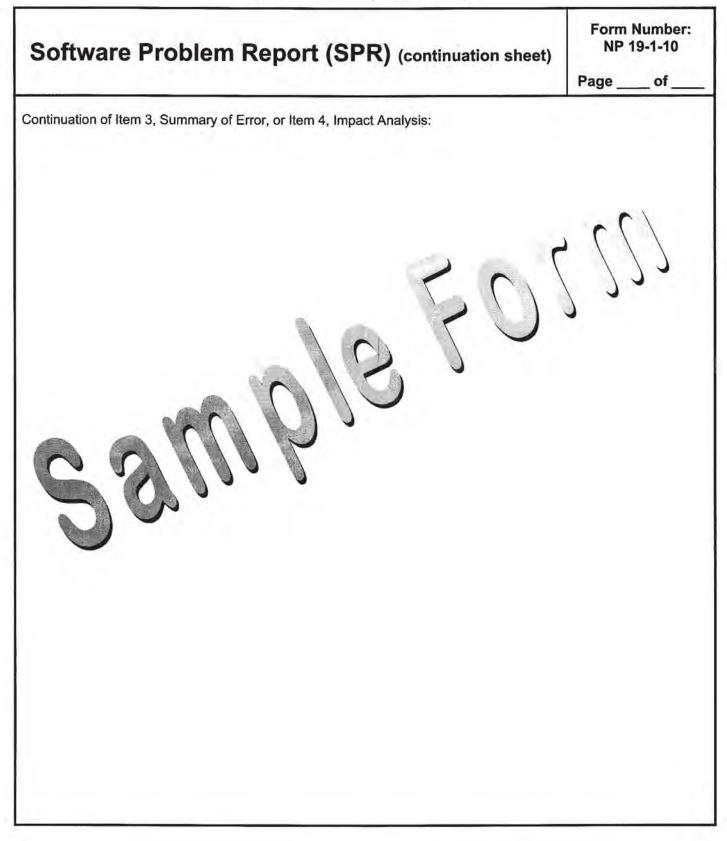
9. System Software/Hardware Change Section

Describe proposed changes to system software and/or hardware. Describe expected impact, if any, to production baseline software which resides on the system. Describe how changes to system software and/or hardware will be tested. Discuss what regression testing of baseline software will be required or describe why no regression testing of production baseline software will be needed. If testing is needed, it must address the change to the system to verify that the change has been installed properly and works properly.

- Code Sponsor or System Administrator Signature. Code Sponsor signs for changes to baseline software. System Administrator signs for changes to system software/hardware.
- 11. Technical Reviewer Signature. Indicated concurrence with impact to base 3 a un ta bn. For system software / hardware indicates concurrence with evaluation of pact i prc uci p baseline codes.
- 12. Responsible Manager signature. After signing form, RI. Surde o St / Curdinator.
- 13. SCM Coordinator Signature. SCM C rdin sponsor or computer administrator for op control ter SCM coordinator signature, forwards form to approved user and R.

Appendix K			
NUCLEAR WASTE MANAGEMENT Sandia PROCEDURE Vational aboratories	Software Pr	oblem Report (SPR) Form Number: NP 19-1-10 Page of
. Software Name and Ve	ersion:		
. SPR Classification:			
documents, if this is	a condition adverse to que person designated by Res	to be re-run or necessitates a change uality initiate a CAR per NP 16-1. An sponsible Manager)	
Analys that no se co hua no titl	rt . ere ce with ERMS# sheevel end of form)	and a decision to re-do or use the an ERMS#	nalysis as is) (attach pages Decision
5. Code Team/Sponsor Name (print)		Signature	Date
6. Technical Reviewer Name (print)		Signature	Date
7. Responsible Manager Name (print)		Signature	Date
8. SCM Coordinator Na 9. SPR No. (Year and s	ame (<i>print</i>) equence, e.g., 2004-01):	Signature	Date

Appendix K (continued)



NOTICE: This document was prepared as an account of work sponsored by an agency of the United States Government. Neither the United States Government nor any agency thereof, nor any of their employees, nor any of their contractors, subcontractors, or their employees, makes any warranty, express or implied, or assumes any legal liability or responsibility for the accuracy, completeness, or usefulness or any information, apparatus, product or process disclosed, or represents that its use would not infringe privately owned rights. Reference herein to any specific commercial product, process or service by trade name, trademark, manufacturer, or otherwise, does not necessarily constitute or imply its endorsement, recommendation, or favoring by the United States Government, any agency thereof or any of their contractors or subcontractors. The views and opinions expressed herein do not necessarily state or reflect those of the United States Government, any agency thereof or any of their contractors.

This document was authored by Sandia Corporation under Contract No. DE-AC04-94AL85000 with the United States Department of Energy's National Nuclear Security Administration. Parties are allowed to download copies at no cost for internal use within your organization only provided that any copies made are true and accurate. Copies must include a statement acknowledging Sandia Corporation's authorship of the subject matter.